SAMPLE REPORT



Case Description: Mr. J. – Outpatient, Community Mental Health Center Score Report

Mr. J. is a 44-year-old divorced man assessed at intake for services at a community mental health center following a brief stay at a crisis stabilization unit. Mr. J. was taken to the stabilization unit by law enforcement personnel after a serious suicide attempt involving vehicular carbon monoxide poisoning. He had been involved in very contentious divorce- and child custody-related proceedings for two years prior to this attempt. In addition to having a conflictual relationship with his ex-wife, Mr. J. was estranged from his two teenage children, and he had minimal sources of social support. His only prior contact with a mental health professional involved a child custody evaluation conducted two years prior to the current assessment. Mr. J.'s ex-wife was granted full custody minus planned bi-weekly visitations with Mr. J.

The worker who conducted Mr. J's intake interview described him as depressed, despondent, tearful, and withdrawn. He was characterized as speaking in a monotone and giving laconic responses to questions he was asked. He was fully oriented and showed no signs of thought disturbance. No significant history of acting out behavior was elicited. Mr. J. acknowledged continuing suicidal ideation but denied current intent. He was diagnosed with a Major Depressive Disorder, Severe with Melancholic Features and accepted for treatment in an intensive outpatient program.

Case descriptions do not accompany MMPI-3 reports, but are provided here as background information. The following report was generated from Q-global[™], Pearson's web-based scoring and reporting application, using Mr. J.'s responses to the MMPI-3. Additional MMPI-3 sample reports, product offerings, training opportunities, and resources can be found at **PearsonAssessments.com/MMPI-3**.

© 2020 Pearson Education, Inc. or its affiliates. All rights reserved. Pearson, Q-global, and Q Local are trademarks, in the US and/or other countries, of Pearson plc. MMPI is a registered trademark of the Regents of the University of Minnesota. CLINA24805-D EL 6/20





Minnesota Multiphasic Personality Inventory®-3

Score Report

MMPI[®]-3 Minnesota Multiphasic Personality Inventory[®]-3 Yossef S. Ben-Porath, PhD, & Auke Tellegen, PhD

Mr. J
44
Male
Not reported
Not reported
08/01/2020

Copyright © 2020 by the Regents of the University of Minnesota. All rights reserved. Distributed exclusively under license from the University of Minnesota by NCS Pearson, Inc. Portions reproduced from the MMPI-3 test booklet. Copyright © 2020 by the Regents of the University of Minnesota. All rights reserved. Portions excerpted from the *MMPI-3 Manual for Administration, Scoring, and Interpretation.* Copyright © 2020 by the Regents of the University of Minnesota. All rights reserved. Portions excerpted from the *MMPI-3 Manual for Administration, Scoring, and Interpretation.* Copyright © 2020 by the Regents of the University of Minnesota. All rights reserved. Portions excerpted from the *MMPI-3 Technical Manual.* Copyright © 2020 by the Regents of the University of Minnesota. All rights reserved. Used by permission of the University of Minnesota Press.

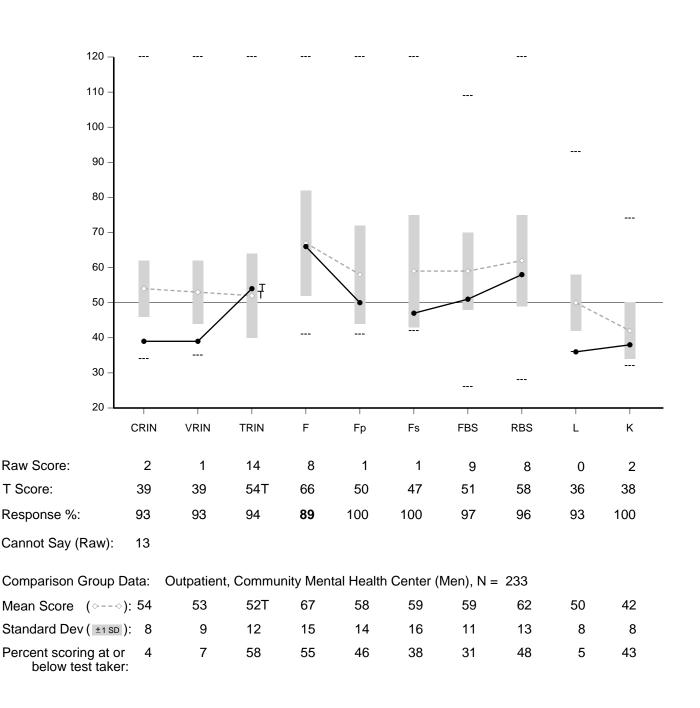
Minnesota Multiphasic Personality Inventory and **MMPI** are registered trademarks of the University of Minnesota. **Pearson** is a trademark in the U.S. and/or other countries of Pearson Education, Inc., or its affiliate(s).

This report contains copyrighted material and trade secrets. Qualified licensees may excerpt portions of this output report, limited to the minimum text necessary to accurately describe their significant core conclusions, for incorporation into a written evaluation of the examinee, in accordance with their profession's citation standards, if any. No adaptations, translations, modifications, or special versions may be made of this report without prior written permission from the University of Minnesota Press.

[1.0/RE1/QG1]



ALWAYS LEARNING



MMPI-3 Validity Scales

The highest and lowest T scores possible on each scale are indicated by a "---"; MMPI-3 T scores are non-gendered.

CRIN Combined Response Inconsistency

F Infrequent Responses

VRIN Variable Response Inconsistency Fp

TRIN True Response Inconsistency

Infrequent Psychopathology Responses

L Uncommon Virtues K Adjustment Validity

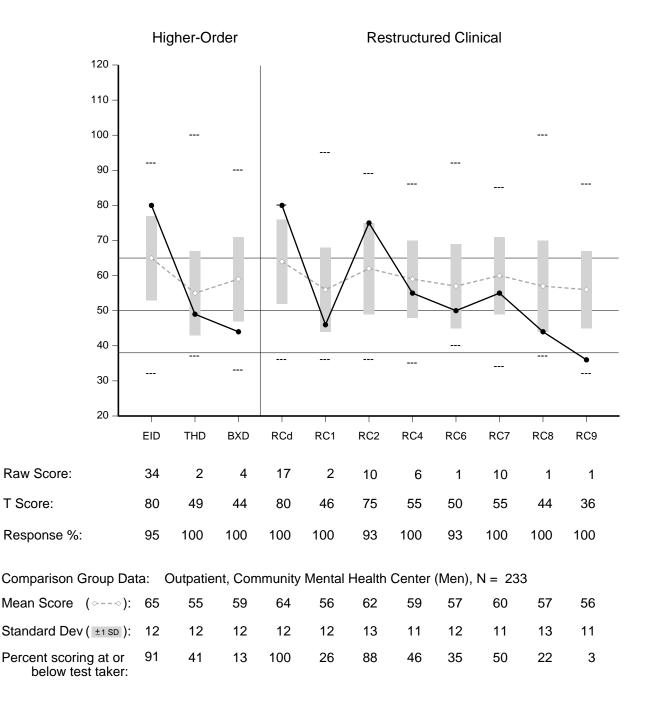
Infrequent Somatic Responses Fs

FBS

RBS Response Bias Scale

Symptom Validity Scale





The highest and lowest T scores possible on each scale are indicated by a "---"; MMPI-3 T scores are non-gendered.

RCd Demoralization

EID Emotional/Internalizing Dysfunction

THD Thought Dysfunction

BXD Behavioral/Externalizing Dysfunction

RC1 Somatic Complaints RC2 Low Positive Emotions

RC4 Antisocial Behavior

RC6 Ideas of PersecutionRC7 Dysfunctional Negative EmotionsRC8 Aberrant ExperiencesRC9 Hypomanic Activation

120

110

100

90

80

70

60

50

40

30

20

Raw Score:

NUC

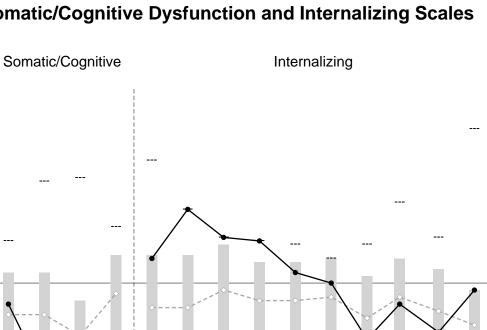
0

EAT

0

MLS

5



MMPI-3 Somatic/Cognitive Dysfunction and Internalizing Scales

T Score:	59	38	44	46	72	86	78	77	68	65	49	59	51	63
Response %:	100	100	100	100	100	100	100	100	100	100	88	100	92	100
Comparison Group Data: Outpatient, Community Mental Health Center (Men), N = 233														
Mean Score (⊹⇒)		56	50	62	58	58	63	60	60	61	55	61	57	53
Standard Dev (±1 sp)	12	12	10	11	15	15	13	11	11	11	12	11	12	10
Percent scoring at or below test taker:	74	15	66	10	85	100	100	100	82	63	44	55	36	91

SUI

3

HLP

7

SFD

7

NFC

9

STR

5

WRY

6

COG

1

The highest and lowest T scores possible on each scale are indicated by a "---"; MMPI-3 T scores are non-gendered.

periences
g Fears

ANP

3

BRF

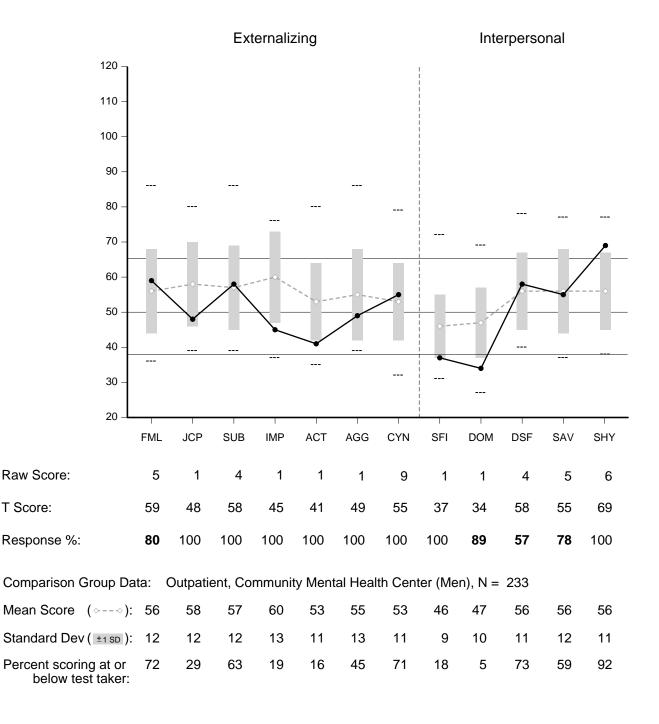
2

CMP

3

ARX

7



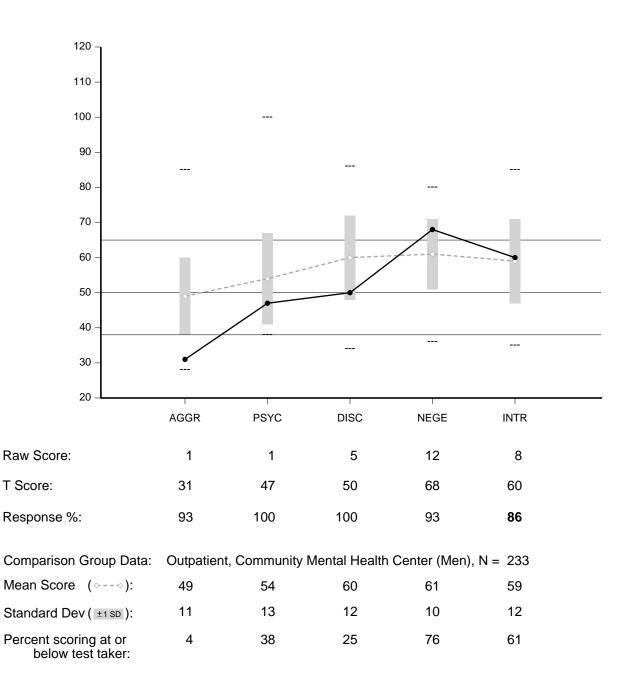
MMPI-3 Externalizing and Interpersonal Scales

The highest and lowest T scores possible on each scale are indicated by a "---"; MMPI-3 T scores are non-gendered.

JCP . SUB S	Family Problems Juvenile Conduct Problems Substance Abuse Impulsivity	AGG	Activation Aggression Cynicism	
----------------	--	-----	--------------------------------------	--

SFISelf-ImportanceDOMDominanceDSFDisaffiliativenessSAVSocial AvoidanceSHYShyness

MMPI-3 PSY-5 Scales



The highest and lowest T scores possible on each scale are indicated by a "---"; MMPI-3 T scores are non-gendered.

AGGR Aggressiveness PSYC Psychoticism DISC Disconstraint

NEGE Negative Emotionality/Neuroticism

INTR Introversion/Low Positive Emotionality

MMPI-3 T SCORES (BY DOMAIN)

PROTOCOL VALIDITY

Content Non-Responsiveness		13	39	39	54 T				
		CNS	CRIN	VRIN	TRIN				
Over-Reporting		66*	50		47	51	58		
e ter repering		F	 Fp		Fs	FBS	RBS		
Under-Reporting		<u>36</u> L	<u>38</u> К						
		L	K						
SUBSTANTIVE SCALES									
Somatic/Cognitive Dysfunction		46	59	38	44	46			
		RC1	MLS	NUC	EAT	COG			
Emotional Dysfunction	80	80	72	86	78	77			
	EID	RCd	SUI	HLP	SFD	NFC			
		75	60*						
		RC2	INTR						
		55	68	65	49*	59	51	63	68
		 RC7	STR	WRY	CMP	ARX	ANP	BRF	NEGE
	I								
Thought Dysfunction	49	50							
Thought Dystatiction	 	 RC6							
		44 RC8							
		47							
		PSYC							
		—							
Behavioral Dysfunction	44	55	59*	48	58				
	BXD	RC4	FML	JCP	SUB				
		36	45	41	49	55			
		RC9	IMP	ACT	AGG	CYN			
		50							
		DISC							
Interpersonal Functioning		37	34*	31	58*	55*	69		
		SFI	DOM	AGGR	DSF	SAV	SHY		

*The test taker provided scorable responses to less than 90% of the items scored on this scale. See the relevant profile page for the specific percentage.

Note. This information is provided to facilitate interpretation following the recommended structure for MMPI-3 interpretation in Chapter 5 of the *MMPI-3 Manual for Administration, Scoring, and Interpretation*, which provides details in the text and an outline in Table 5-1.

ITEM-LEVEL INFORMATION

Unscorable Responses

Following is a list of items to which the test taker did not provide scorable responses. Unanswered or double answered (both True and False) items are unscorable. The scale(s) on which the items appear are in parentheses following the item content.

37. Item content omitted. (CRIN, VRIN, SAV, INTR)

- 52. Item content omitted. (CMP)
- 67. Item content omitted. (CRIN, TRIN, F, DSF)
- 145. Item content omitted. (CRIN, TRIN, F, FML)
- 175. Item content omitted. (CRIN, VRIN, DSF)
- 193. Item content omitted. (FBS)
- 197. Item content omitted. (DOM, AGGR)
- 222. Item content omitted. (EID, RC2, SAV, INTR)
- 268. Item content omitted. (RBS, L)
- 280. Item content omitted. (F, FML)
- 291. Item content omitted. (CRIN, VRIN, DSF)
- 293. Item content omitted. (CRIN, VRIN, EID, ANP, NEGE)
- 310. Item content omitted. (F, RC6)

Note

Test items are included in the actual reports. To protect the integrity of the test, the item content does not appear in this sample report.

Critical Responses

Seven MMPI-3 scales—Suicidal/Death Ideation (SUI), Helplessness/Hopelessness (HLP), Anxiety-Related Experiences (ARX), Ideas of Persecution (RC6), Aberrant Experiences (RC8), Substance Abuse (SUB), and Aggression (AGG)—have been designated by the test authors as having critical item content that may require immediate attention and follow-up. Items answered by the individual in the keyed direction (True or False) on a critical scale are listed below if his T score on that scale is 65 or higher. However, any item answered in the keyed direction on SUI is listed. The percentage of the MMPI-3 normative sample (NS) and of the Outpatient, Community Mental Health Center (Men) Comparison Group (CG) that answered each item in the keyed direction are provided in parentheses following the item content.

Suicidal/Death Ideation (SUI, T Score = 72)

- 38. Item content omitted. (True; NS 22.2%, CG 43.3%)
- 93. Item content omitted. (True; NS 8.1%, CG 25.8%)
- 120. Item content omitted. (True; NS 2.5%, CG 20.2%)

Helplessness/Hopelessness (HLP, T Score = 86)

- 118. Item content omitted. (True; NS 10.9%, CG 21.9%)
- 169. Item content omitted. (True; NS 8.7%, CG 37.3%)
- 214. Item content omitted. (True; NS 12.3%, CG 23.6%)
- 224. Item content omitted. (True; NS 4.6%, CG 28.3%)
- 238. Item content omitted. (True; NS 45.4%, CG 50.6%)
- 282. Item content omitted. (False; NS 22.0%, CG 40.8%)
- 296. Item content omitted. (True; NS 8.4%, CG 27.9%)

User-Designated Item-Level Information

The following item-level information is based on the report user's selection of additional scales, and/or of lower cutoffs for the critical scales from the previous section. Items answered by the test taker in the keyed direction (True or False) on a selected scale are listed below if his T score on that scale is at the user-designated cutoff score or higher. The percentage of the MMPI-3 normative sample (NS) and of the Outpatient, Community Mental Health Center (Men) Comparison Group (CG) that answered each item in the keyed direction are provided in parentheses following the item content.

Demoralization (RCd, T Score = 80)

17. Item content omitted. (True; NS 11.3%, CG 50.6%) 22. Item content omitted. (True; NS 44.5%, CG 82.8%) 30. Item content omitted. (True: NS 14.9%, CG 55.8%) 48. Item content omitted. (True; NS 29.4%, CG 66.1%) 89. Item content omitted. (True; NS 41.0%, CG 74.7%) 105. Item content omitted. (False; NS 15.7%, CG 60.9%) 144. Item content omitted. (True; NS 35.3%, CG 68.2%) 152. Item content omitted. (True; NS 23.9%, CG 51.5%) 158. Item content omitted. (True: NS 21.9%. CG 58.4%) 172. Item content omitted. (True; NS 21.5%, CG 59.7%) 187. Item content omitted. (True; NS 58.0%, CG 86.7%) 204. Item content omitted. (True; NS 27.8%, CG 67.8%) 217. Item content omitted. (False; NS 46.0%, CG 75.1%) 229. Item content omitted. (True; NS 28.7%, CG 70.8%) 260. Item content omitted. (True; NS 25.7%, CG 61.8%) 288. Item content omitted. (True; NS 32.0%, CG 69.5%) 331. Item content omitted. (True; NS 22.0%, CG 60.5%)

Low Positive Emotions (RC2, T Score = 75)

1. Item content omitted. (False; NS 17.9%, CG 57.1%)
20. Item content omitted. (False; NS 27.2%, CG 51.1%)
47. Item content omitted. (False; NS 41.2%, CG 59.7%)
62. Item content omitted. (False; NS 29.7%, CG 50.6%)
78. Item content omitted. (True; NS 13.2%, CG 49.8%)
83. Item content omitted. (False; NS 7.3%, CG 36.1%)
246. Item content omitted. (False; NS 9.1%, CG 27.9%)
282. Item content omitted. (False; NS 22.0%, CG 40.8%)
302. Item content omitted. (False; NS 33.5%, CG 51.9%)
323. Item content omitted. (False; NS 27.0%, CG 48.9%)

Self-Doubt (SFD, T Score = 78)

Item content omitted. (True; NS 11.3%, CG 50.6%)
 Item content omitted. (True; NS 29.4%, CG 66.1%)
 Item content omitted. (True; NS 41.0%, CG 74.7%)
 Item content omitted. (True; NS 11.8%, CG 52.4%)
 Item content omitted. (True; NS 28.7%, CG 70.8%)
 Item content omitted. (True; NS 14.6%, CG 42.9%)
 Item content omitted. (True; NS 32.0%, CG 69.5%)

Inefficacy (NFC, T Score = 77)

27. Item content omitted. (True; NS 37.7%, CG 67.0%)

Note

Test items are included in the actual reports. To protect the integrity of the test, the item content does not appear in this sample report. 68. Item content omitted. (True; NS 45.2%, CG 63.1%)
108. Item content omitted. (True; NS 42.3%, CG 62.2%)
144. Item content omitted. (True; NS 35.3%, CG 68.2%)
152. Item content omitted. (True; NS 23.9%, CG 51.5%)
198. Item content omitted. (True; NS 25.2%, CG 47.2%)
274. Item content omitted. (True; NS 29.0%, CG 66.5%)
299. Item content omitted. (True; NS 20.9%, CG 48.5%)
324. Item content omitted. (True; NS 40.2%, CG 62.7%)

Stress (STR, T Score = 68)

Item content omitted. (False; NS 31.7%, CG 54.9%)
 Item content omitted. (False; NS 26.7%, CG 53.6%)
 Item content omitted. (True; NS 30.9%, CG 57.9%)
 Item content omitted. (True; NS 31.6%, CG 66.1%)
 Item content omitted. (False; NS 58.8%, CG 89.3%)

Worry (WRY, T Score = 65)

29. Item content omitted. (True; NS 42.5%, CG 79.0%) 98. Item content omitted. (True; NS 26.3%, CG 60.9%) 123. Item content omitted. (True; NS 40.6%, CG 71.7%) 286. Item content omitted. (True; NS 54.0%, CG 84.1%) 309. Item content omitted. (True; NS 57.8%, CG 76.8%) 335. Item content omitted. (True; NS 50.9%, CG 83.3%)

Shyness (SHY, T Score = 69)

44. Item content omitted. (True; NS 27.8%, CG 56.7%) 90. Item content omitted. (True; NS 29.1%, CG 46.8%) 114. Item content omitted. (True; NS 38.0%, CG 56.7%) 177. Item content omitted. (True; NS 38.6%, CG 63.9%) 225. Item content omitted. (True; NS 52.2%, CG 66.5%) 295. Item content omitted. (False; NS 32.3%, CG 52.4%)

Negative Emotionality/Neuroticism (NEGE, T Score = 68)

26. Item content omitted. (True; NS 31.2%, CG 77.3%)
73. Item content omitted. (False; NS 26.7%, CG 53.6%)
75. Item content omitted. (True; NS 16.9%, CG 44.2%)
98. Item content omitted. (True; NS 26.3%, CG 60.9%)
115. Item content omitted. (True; NS 38.4%, CG 67.4%)
123. Item content omitted. (True; NS 40.6%, CG 71.7%)
206. Item content omitted. (True; NS 46.0%, CG 66.5%)
228. Item content omitted. (True; NS 35.8%, CG 75.1%)
263. Item content omitted. (True; NS 59.1%, CG 83.7%)
286. Item content omitted. (True; NS 54.0%, CG 84.1%)
335. Item content omitted. (True; NS 50.9%, CG 83.3%)

Note

Test items are included in the actual reports. To protect the integrity of the test, the item content does not appear in this sample report.

ITEM RESPONSES

1.2	2. 1	3. 2	4. 2	5. 1	6.2	7.2	8. 2	9. 2	10. 1
11. 2	12. 2	13. 2	14. 1	15. 2	16. 1	17. 1	18. 2	19. 2	20. 2
21. 1	22. 1	23. 1	24. 1	25. 2	26. 1	27.1	28. 2	29. 1	30. 1
31.2	32. 1	33. 2	34. 2	35. 2	36.2	37./	38. 1	39. 2	40. 1
41.2	42. 1	43. 2	44. 1	45. 1	46.2	47.2	48. 1	49. 1	50. 1
51.2	52./	53. 2	54. 1	55. 2	56.1	57.2	58. 1	59. 1	60. 2
61.1	62. 2	63. 1	64. 1	65. 1	66.2	67./	68. 1	69. 1	70. 2
71.2	72. 1	73. 2	74. 2	75. 1	76. 2	77.2	78. 1	79. 2	80. 1
81.2	82. 2	83. 2	84. 2	85. 1	86. 1	87.1	88. 1	89. 1	90. 1
91.2	92.2	93. 1	94. 2	95. 1	96.2	97.1	98. 1	99. 1	100. 2
101.2	102. 1	103. 2	104. 1	105. 2	106. 2	107.1	108. 1	109. 2	110. 2
111.2	112. 1	113. 1	114. 1	115. 1	116. 2	117.1	118. 1	119. 2	120. 1
121. 1	122. 2	123. 1	124. 2	125. 1	126. 2	127. 1	128. 1	129. 2	130. 2
131. 2	132. 1	133. 2	134. 1	135. 2	136. 2	137. 2	138. 1	139. 2	140. 1
141. 1	142. 2	143. 2	144. 1	145. /	146. 2	147.2	148. 2	149. 2	150. 2
151. 1	152. 1	153. 2	154. 1	155. 2	156. 1	157. 1	158. 1	159. 2	160. 2
161.2	162. 1	163. 2	164. 2	165. 2	166. 2	167. 2	168. 2	169. 1	170. 2
171. 1	172. 1	173. 2	174. 2	175. /	176. 2	177. 1	178. 2	179. 2	180. 2
181. 2	182. 2	183. 1	184. 1	185. 2	186. 1	187. 1	188. 2	189. 2	190. 2
191.2	192. 1	193. /	194. 2	195. 1	196. 1	197./	198. 1	199. 1	200. 2
201. 1	202.2	203. 2	204. 1	205. 2	206. 1	207.2	208. 2	209. 2	210. 1
211. 2	212. 2	213. 1	214. 1	215. 1	216. 2	217.2	218. 2	219. 2	220. 2
221. 1	222. /	223. 2	224. 1	225. 1	226. 1	227.1	228. 1	229. 1	230. 2
231. 2	232. 2	233. 2	234. 2	235. 1	236. 2	237.1	238. 1	239. 2	240. 2
241. 2	242. 2	243. 1	244. 2	245. 2	246. 2	247.1	248. 2	249. 1	250. 2
251.2	252. 1	253. 2	254. 2	255. 2	256. 1	257.2	258. 2	259. 2	260. 1
261.2	262.2	263. 1	264. 2	265. 1	266. 2	267.2	268. /	269. 2	270. 2
271. 2	272. 1	273. 2	274. 1	275. 2	276. 2	277.2	278. 1	279. 2	280. /
281.2	282. 2	283. 1	284. 2	285. 2	286. 1	287.2	288. 1	289. 2	290. 2
291./	292.2	293. /	294. 2	295. 2	296. 1	297.1	298. 1	299. 1	300. 1
301.2	302.2	303. 1	304. 1	305. 2	306.2	307.1	308. 2	309. 1	310. /
311.2	312. 2	313. 1	314. 2	315. 1	316. 2	317.2	318. 1	319. 2	320. 2
321.2	322. 1	323. 2	324. 1	325. 1	326. 2	327.2	328. 1	329. 2	330. 2
331. 1	332. 2	333. 1	334. 1	335. 1					